

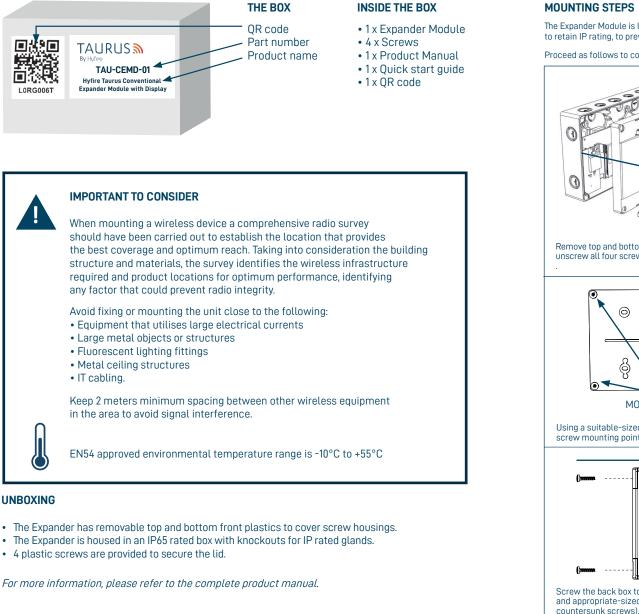
1086006

UNBOXING

TAU-CEMD-01 HYFIRE TAURUS CONVENTIONAL EXPANDER MODULE WITH DISPLAY

QUICK START GUIDE

TAURUS By Hyfire

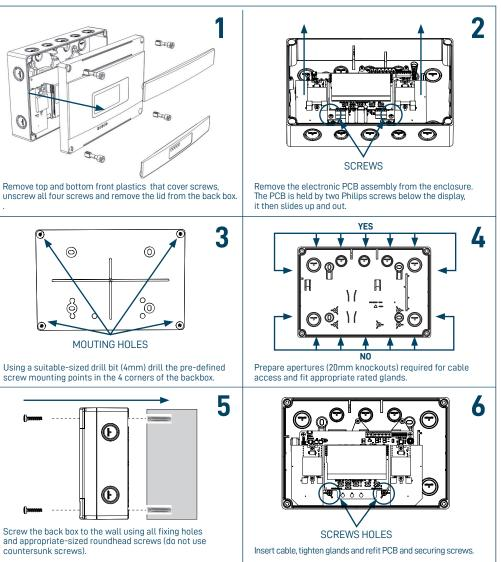


MOUNTING STEPS

The Expander Module is IP65 rated, suitable for external mounting. The back box must be installed on the wall as flat as possible to retain IP rating, to prevent distortion of the housing and the ingress of contamination and/or moisture.

Proceed as follows to complete the device installation.

0



L50-MECD-1400 (Rev_P.1)

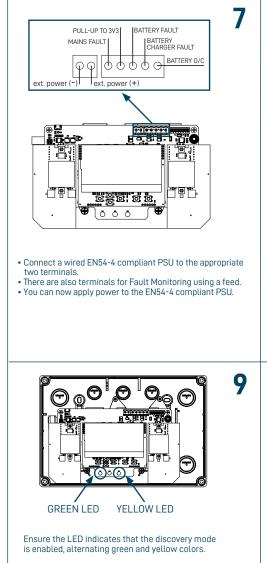
Unit B12a, Holly Farm Business Park, Honiley, Warwickshire, CV8 1NP T: +44 (0)1926 485282, E: info@hyfirewireless.co.uk, W: www.hyfirewireless.com




TAU-CEMD-01 HYFIRE TAURUS CONVENTIONAL EXPANDER MODULE WITH DISPLAY

QUICK START GUIDE

TAURUS M By Hyfire





 Screw the lid to the back box using the supplied plastic screws and refit top and bottom front plastics that cover screw housings.

 Put the QR code available in the box either on the system map or on the dedicated pages at the end of expander manual.